


Compact sewage disposal units with large tank capacity

Sanistar PLUS



Application

Sanistar PLUS compact sewage disposal units are suitable for pumping sewage and waste water from areas below the sewer level (see DIN EN 12056). With their large tank capacity with extremely compact dimensions they are the ideal solution for the disposal of larger private, commercial or public buildings.

The compact design with various inlets and integrated double soft ball check valve allows a packed installation with minimum space requirement.

<u>DIN EN 12050-1:</u> Conformity and design approved and controlled by LGA, certificate No. 0220119.

Pumped medium: Clear water or drainage water, waste water or sewage containing soft solids. Max. medium temperature: 35°C, short term up to 60°C.

Operation: Intermittent.

Design

Flood protected twin pump lifting station available as:

- ☐ Sanistar PLUS 3...: disposal unit with one 300 I tank and 2 pumps. Available also with only 1 pump upon request.
- ☐ Sanistar PLUS 6...: disposal unit with two 300 I tanks in tandem arrangement with 1 pump each.

Inlets:

DN 150 horizontal, 300 mm height,
DN 150 vertical, 400 mm height, with 90°-moulded piece (accessory) as horizontal inlet 600 mm or higher, horizontally adjustable

Technische Daten

Curve No.	Type Sanistar PLUS	Motorin P ₁ (kW)	put P ₂ (kW)	Voltage 50 Hz (V)	Speed (U/min)	Nominal current (A)	Weight (kg)
1	320 W / 620 W	2,3	1,7	230/1ph	1450	10,7	98 / 128
1	320 D / 620 D	2,3	1,7	400/3ph	1450	4,4	98 / 128
2	325 D / 625 D	3,7	2,9	400/3ph	1450	6,5	105 / 135
3	330 D / 630 D	3,0	2,1	400/3ph	2900	5,1	98 / 128
4	335 D / 635 D	4,0	3,3	400/3ph	2900	6,6	105 / 135

Volume of collection tank				
Unit type:	320 W-335 D	620 W-635 D		
Total volume:	300	600 l		
Pumping volume:	120 l-225 l*	240 l-450 l*		
Factory setting:	120 l	240 l		

Cable	Type	Lengin
Unit-		
Control box	H07 RN-F 7G 1,5	3 m
Control box-		
plug	H07 RN-F 5G 1,5	0,8 m

- * Adjustable at the control box.
- □ DN 100 vertical, 700 mm height,□ 2 x DN 150 connection for tank in tandem arrangement.

<u>Collecting tank:</u> Odour and gas tight plastic collecting tank.

<u>Discharge:</u> Flange DN 80. Flexible union piece DN 80/ DN 100. With integrated soft ball check valve. Air vent: DN 70 vertical. Connection for diaphragm pump BSP 1" F. Cleaning cover with screw cap.

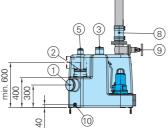
<u>Pump</u>: Pump chamber integrated in the collecting tank. Non-clogging impeller, spherical clearance 45 mm.

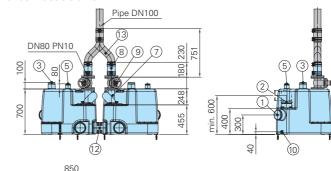
Motor: Fully submersible, pressure tight electric motor, 1 ph or 3 ph. Thermal sensors embedded in the winding. Insulation class F. Degree of protection IP 68. Large diameter stainless steel rotor shaft, pre-lubricated bearings.

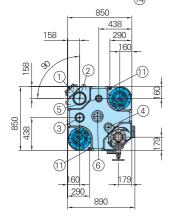
<u>Seals</u>: Triple lip seal combination in separate oil chamber. Oil inspection from outside.

Explosion protection: All models are available with explosion proof motors according to © II 2 G EEx d [ib] IIBT4.

Materials:	
Collecting tank with	Plastic
pump housing	
Impeller, pump flange	Cast iron GG 25
Rotor shaft, screws	Stainless steel
Seal kit	Perbonane







Tandem-double-unit

- (1) Inlet DN 150 horizontal
- ② Inlet DN 150 vertical, alternatively usable by KG-elbow (accessory) as 90° horizontal inlet
- (3) Inlet DN 100 vertical
- 4 Connection for pneumatic control box
- (5) Air vent DN 70

- 6 Cleaning cover
- 7 Soft ball check valve DN 80
- 8 Elastic union piece
- Flanged gate valve DN 80 (accessory)
- (1) Connection for diaphragm pump BSP 1"
- 1 Elastic union piece DN 150, 200 mm long
- Uplift safety
- (3) Connection piece DN 100 (accessory)
- (4) Connection DN 150 Tandem-double-unit
- (5) Blind flange

Control box

Electronic control box for control and monitoring of all important functions. Pneumatic level control with pressure operation. Auto-change over after each pump cycle. Operation of both pumps at high flow. In the event of failure automatic change over to the second pump. Motor protection with temper-

ature control of the winding. Optical failure alarm. Acoustic alarm by buzzer. Volt free contact for remote signal. Control indication for direction of rotation.

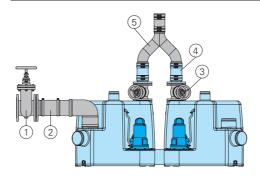


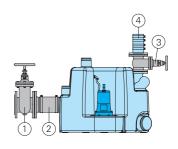
Connection for ServCom controller (see accessories) for:

- Monitoring of operation hours, number of starts, maintenance interval, unnormal operating conditions.
- Adjustment of pump operation level in the tank.

Mains independent alarm by installing a 9V battery (see accessories).

Accessories





Part description	Dimension	Part-No.
① 1 Flanged gate valve with gasket and fixing bolts	DN 100 DN 150	2216100 2216150
② Flanged elastic union piece Hose band	DN 100 DN 150 S 115/20 GBS 168/30	2159041 2159541 2311520 2317520
③ Flanged gate valve, with gasket and fixing bo	DN 80 Its	2216080

Part description	Dimension	Part-No.
Flanged elastic union piece	DN 100	Equipment supplied
for discharge pipe	DN 80	2159021
⑤ Connection piece with flexible union piece	DN 100	2155102
O Diaphragm pump	BSP 1" F	8502445
O Battery 9 V for mains-		
independent alarm		1952209
0000		

O ServCom controller for monitoring of operation data and adjustment of the control levels in the tank.



HOMA Pumpenfabrik GmbH P.O.Box 22 63, D-53814 Neunk.-Seelscheid Tel. ++49(0)22 47/702-0, Fax ++49(0)22 47/402-44 e-mail: info@homa-pumpen.de www.homapumps.com